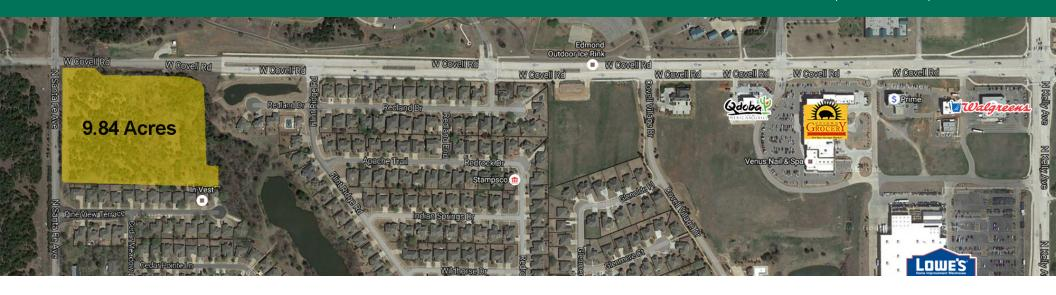


## LAND - SEC COVELL AND SANTA FE

### SEC W COVELL AND N SANTA FE, EDMOND, OK 73003



#### PROPERTY DESCRIPTION

Prime Development Opportunity: 9.84 acres at the prominent intersection of Covell and Santa Fe, this site enjoys excellent visibility and high traffic volumes. The area is supported by a growing affluent demographic, enhancing its appeal. Whether you envision a single-tenant build-to-suit or a multi-tenant shopping center, this location offers versatile development potential.

#### **OFFERING SUMMARY**

Sale Price:	\$2,700,000
Price Per Usable Square Foot	\$6.30/SF
Lot Size:	9.84 Acres
Zoning	D-O (Suburban Office)

DEMOGRAPHICS	1 MILE	3 MILES	5 MILES
Total Households	1,914	25,582	56,389
Total Population	5,467	69,044	148,462
Average HH Income	\$135,385	\$127,110	\$133,142

### **GEORGE WILLIAMS, CCIM**

gwilliams@priceedwards.com 0: 405.239.1270 C: 405.657.7800

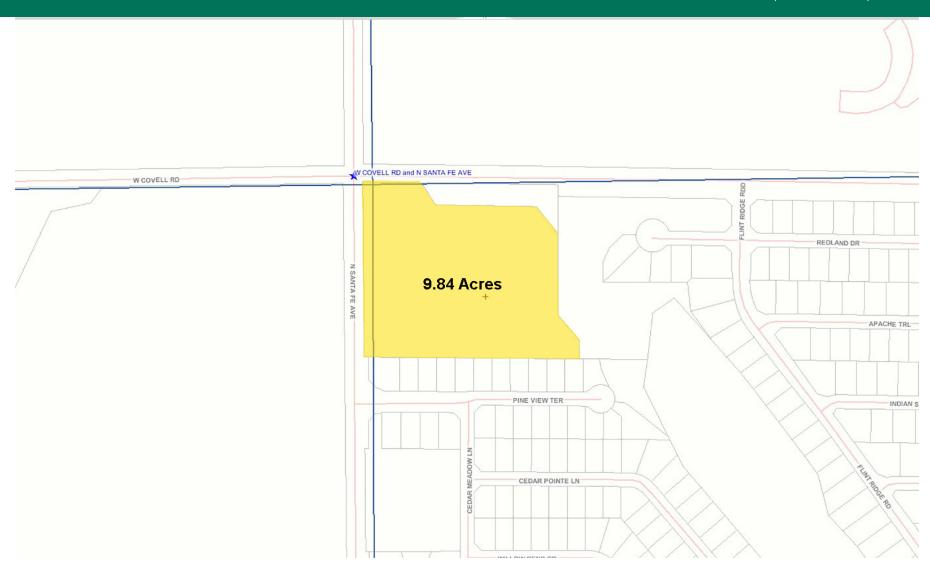
#### **PAUL RAVENCRAFT**





## LAND - SEC COVELL AND SANTA FE

SEC W COVELL AND N SANTA FE, EDMOND, OK 73003



## **GEORGE WILLIAMS, CCIM**

gwilliams@priceedwards.com 0: 405.239.1270 C: 405.657.7800

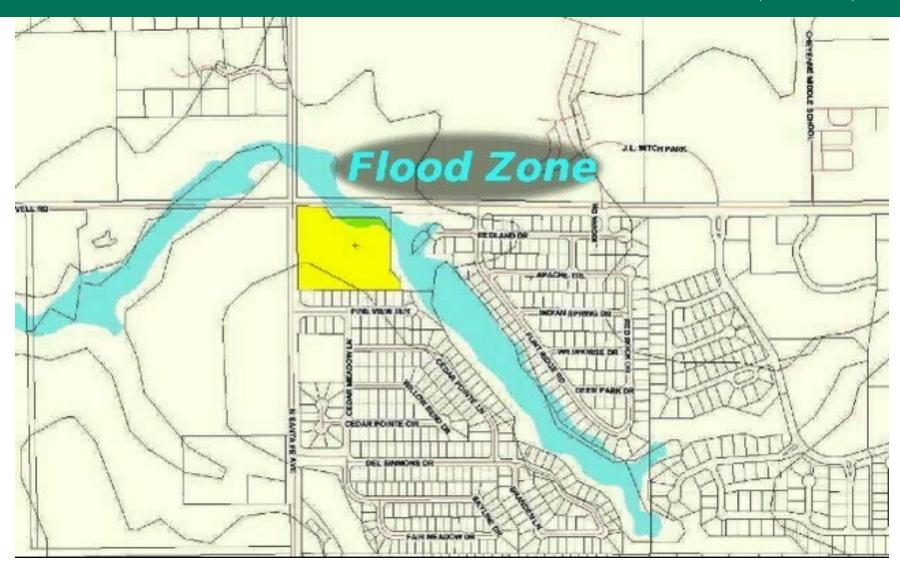
### **PAUL RAVENCRAFT**





LAND - SEC COVELL AND SANTA FE

SEC W COVELL AND N SANTA FE, EDMOND, OK 73003



### **GEORGE WILLIAMS, CCIM**

gwilliams@priceedwards.com 0: 405.239.1270 C: 405.657.7800

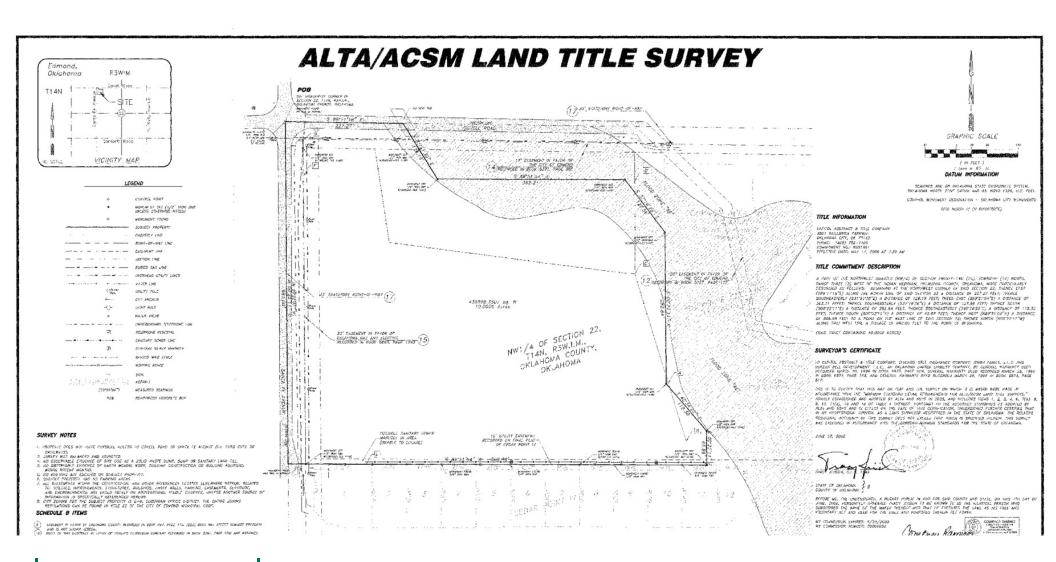
### **PAUL RAVENCRAFT**





## LAND - SEC COVELL AND SANTA FE

SEC W COVELL AND N SANTA FE, EDMOND, OK 73003



## **GEORGE WILLIAMS, CCIM**

gwilliams@priceedwards.com 0: 405.239.1270 C: 405.657.7800

#### **PAUL RAVENCRAFT**





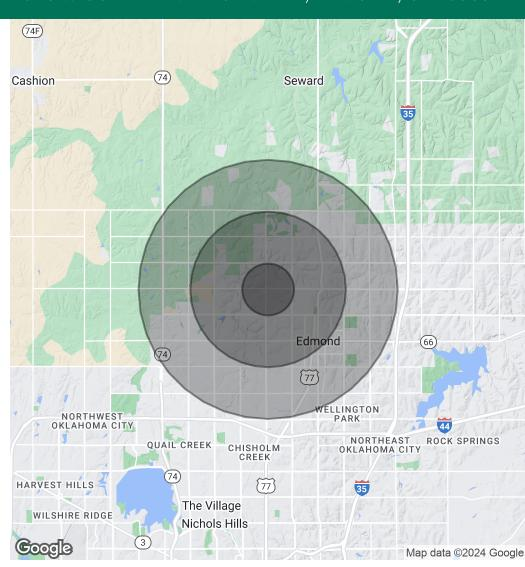
## LAND - SEC COVELL AND SANTA FE

### SEC W COVELL AND N SANTA FE, EDMOND, OK 73003

POPULATION	1 MILE	3 MILES	5 MILES
Total Population	5,467	69,044	148,462
Average Age	38	38	38
Average Age (Male)	37	36	37
Average Age (Female)	39	39	39
HOUSEHOLDS & INCOME	1 MILE	3 MILES	5 MILES
Total Households	1,914	25,582	56,389
# of Persons per HH	2.9	2.7	2.6
Average HH Income	\$135,385	\$127,110	\$133,142
Average House Value	\$397,670	\$342,982	\$358,804

Demographics data derived from AlphaMap

05202024



## **GEORGE WILLIAMS, CCIM**

gwilliams@priceedwards.com 0: 405.239.1270 C: 405.657.7800

### PAUL RAVENCRAFT

