DANFORTH PLAZA

2000 W. Danforth Rd, Edmond, OK 73003





RETAIL SPACE NOW AVAILABLE

Available SF: 2,400 S

Lease Rate: \$10.00 - 12.00 SF/yr (NNN)

Lot Size: 4.24 Acres

Building Size: 29,962 SF

Year Built: 2004

Zoning: Neighborhood Commercial (D2)

Market: Oklahoma City Metro

Sub Market: Edmond

Cross Streets: Danforth and Santa Fe

PROPERTY OVERVIEW

Neighborhood retail center just east of N Santa Fe, adjacent to Walmart, on W. Danforth has banking, fast food, and other retail in the immediate area.

Located in the heart of one of the fastest growing parts of Edmond. Danforth Plaza offer ease of access and great exposure.

Neighbors include: Wal-Mart SuperCenter, Kohl's, LA Fitness, The Meat House, Dollar Tree, CVS, 7-Eleven, At The Beach, Legacy Cleaners and multiple other retailers.

- > Wal-Mart shadow anchored center
- > Strong Edmond Market
- > Strong traffic counts

062719


GEORGE WILLIAMS, CCIM

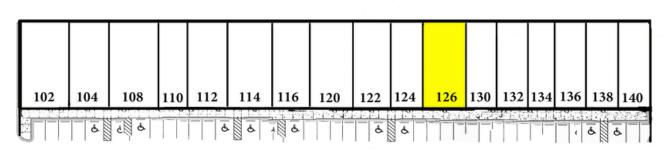
Retail Investment Specialist gwilliams@priceedwards.com 405.239.1270 210 Park Ave, Suite 700, Oklahoma City, OK 73102 priceedwards.com

DANFORTH PLAZA

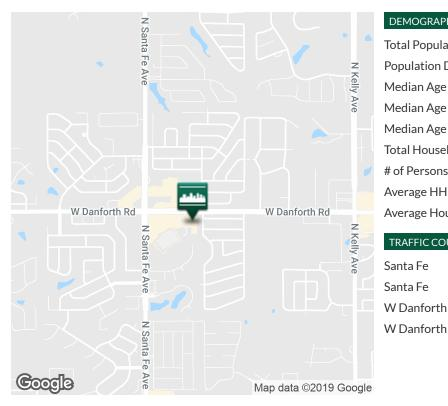
2000 W. Danforth Rd, Edmond, OK 73003











DEMOGRAPHICS (per 2010 Census; 5 Miles Radius)		
Total Population		121,710
Population Density		121,710
Median Age		33.4
Median Age (Male)		32.3
Median Age (Female)		34.3
Total Households		46,257
# of Persons Per HH		2.6
Average HH Income		\$90,890
Average House Value		\$229,687
TRAFFIC COUNTS (per ACOG)		
Santa Fe	north	13,396
Santa Fe	south	21,922

east

west

GEORGE WILLIAMS, CCIM

Retail Investment Specialist gwilliams@priceedwards.com 405.239.1270 210 Park Ave, Suite 700, Oklahoma City, OK 73102 priceedwards.com 20,259

14,324