

## OFFICE BUILDING FOR LEASE

900 139TH ST PARKWAY, EDMOND, OK 73013



#### **OFFERING SUMMARY**

Lease Rate:	\$18.00 SF/yr (NNN)
NNN:	\$3.50 SF/yr
Available SF:	3,266 SF
Lot Size:	0.12 Acres
Year Built:	2015
Building Size:	3,266 SF
Submarket:	North

### **TRAFFIC COUNTS**

N Western Ave	north   south	25,570
W Memorial Rd	east   west	25,548

#### PROPERTY DESCRIPTION

This beautiful office building is located in the Glen Eagles Office Park, just blocks from the Chisholm Creek development with easy access to Memorial Road and the Kilpatrick Turnpike.

### PROPERTY HIGHLIGHTS


- Dedicated Fiber Line
- Large Conference Room
- High Ceilings & LED Lights
- Nine Individual Offices
- Multi-Person Receptionist Office
- Open Concept Work Areas
- Break Room with Stainless Steel Appliances
- Exterior Signage Available
- Beautiful Built-Ins


### **GIRMA MOANING**



## OFFICE BUILDING FOR LEASE

900 139TH ST PARKWAY, EDMOND, OK 73013







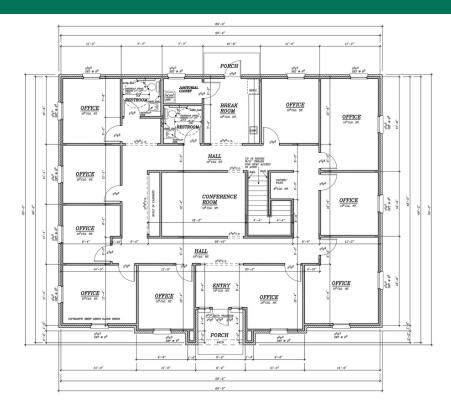


## **GIRMA MOANING**



## OFFICE BUILDING FOR LEASE

900 139TH ST PARKWAY, EDMOND, OK 73013



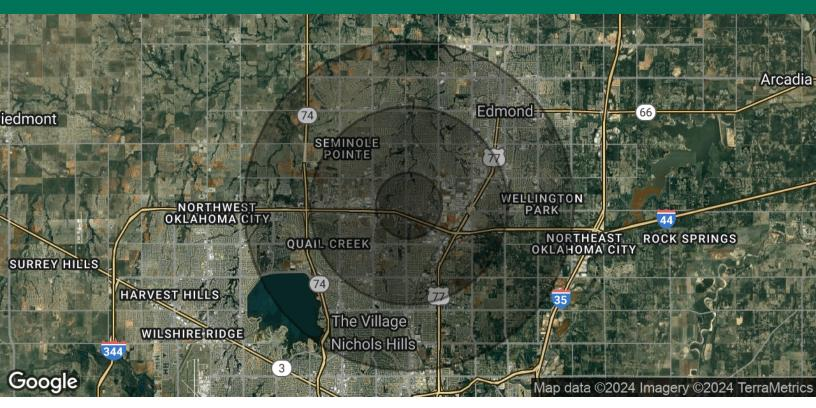


## **GIRMA MOANING**



## OFFICE BUILDING FOR LEASE

900 139TH ST PARKWAY, EDMOND, OK 73013



POPULATION	1 MILE	3 MILES	5 MILES
Total Population	4,930	68,736	156,761
Average Age	32.1	32.3	34.0
Average Age (Male)	32.2	30.8	32.2
Average Age (Female)	32.0	33.6	35.3
HOUSEHOLDS & INCOME	1 MILE	3 MILES	5 MILES
Total Households	2,221	29,032	64,656
# of Persons per HH	2.2	2.4	2.4
Average HH Income	\$80,818	\$69,113	\$75,851
Average House Value	\$226,657	\$182,434	\$195,991

2020 American Community Survey (ACS)

04242024

### **GIRMA MOANING**